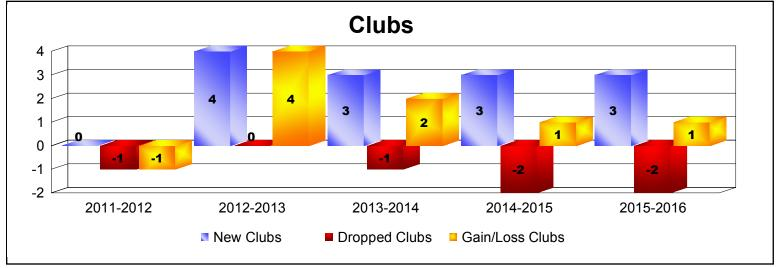
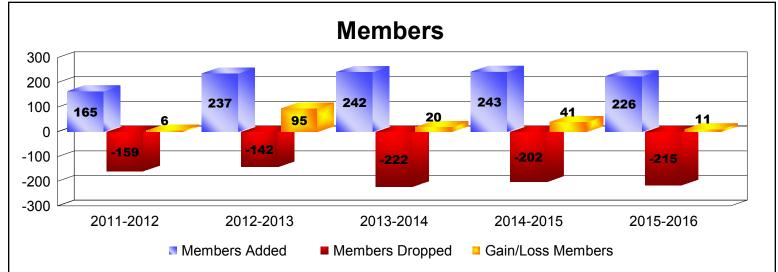
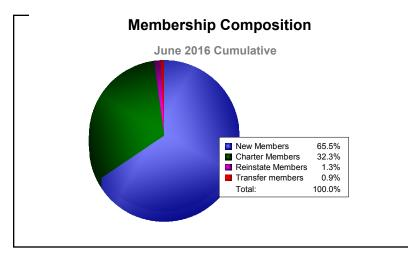
District E 3

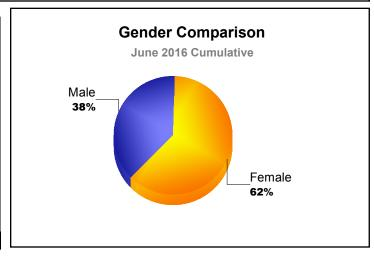
As of June 2016 Cumulative

Year	New Clubs	Dropped Clubs	Gain/ Loss Clubs	New Members	Charter Members	Reinstate Members	Transfer Members	Total Member Added	Total Members Dropped	Gain/ Loss Members
2011-2012	0	-1	-1	162	0	1	2	165	-159	6
2012-2013	4	0	4	124	88	25	0	237	-142	95
2013-2014	3	-1	2	128	94	10	10	242	-222	20
2014-2015	3	-2	1	149	82	7	5	243	-202	41
2015-2016	3	-2	1	148	73	3	2	226	-215	11
Average	3	-1	1	142	67	9	4	223	-188	35









MBR0065 Page 1 of 1 9/15/2016 10:46:37AM